

# **KP6** series

## CANbus keypad with 6 customizable keys

Distinctive features and specifications



☐ CANbus version

☐ Up to 3 dimmable LED indicators per key + backlit legends

☐ 1 million cycles

☐ Snap-in mounting

☐ Flush to panel

### **ENVIRONMENTAL SPECIFICATIONS**

• Front panel component sealing: IP65 according to IEC 60529

• Shock resistance: 3 sinusoidal impulse 300m/s<sup>2</sup> 18ms on 3 axis according to IEC 60068-2-27

• Vibrations: 8 h; 10-350 Hz - power spectral density from 0,005 to 0,002 G<sup>2</sup>/Hz 10-500 Hz - 5 g acording to IEC 60068-2-64 and IEC 60068-2-6 • Acceleration : 20m/s<sup>2</sup> 10 Hz-2000 Hz according to IEC 60068-2-6

• Salt spray : IEC 68-2-11 test Ka 35°C 96 h

Operating temperature : -30°C / +70°C
Storage temperature : -40°C / +85°C

• UV resistance: 750h NF-EN-ISO4892-2 method A cycle 1

• High CAN option : compliant with vehicle European Standard for electromagnetic compatibility (ESD/EMC/EMI) - **E**/ECE/324/Add.9/rev.5 E1 Marking

#### **ELECTRICAL SPECIFICATIONS**

• CANbus: J1939

Nominal supply voltage: 12V-24VDC

• Output voltage: 0,5V - 4,5V

• Typical current consumption: 10mA with no LED ON and 200mA with

all LEDs ON

• Outputs: TYCO MQS 6 pin connector (ref. 953363-1)

• High CAN option :

Operating supply voltage with voltage regulation: 9V-36VDC

Max. overvoltage with voltage regulation: 43VDC

## **MATERIALS**

• Keypad: silicone

• Case : PA66

### **EXTRA FEATURES AVAILABLE ON REQUEST**

CANopen

• Special illumination

Phantom marking

Hard caps

Special key colors

Extra protective coating

Full IP65 panel sealing

## E1 MARKING (PENDING)



For High CAN option

#### MECHANICAL SPECIFICATIONS

• Life: 1 million cycles per key Operating force : 7 N ± 2 N • Travel : 0,7 mm ± 0,2 mm

• Panel thickness: 1,75 mm ± 0,25 mm

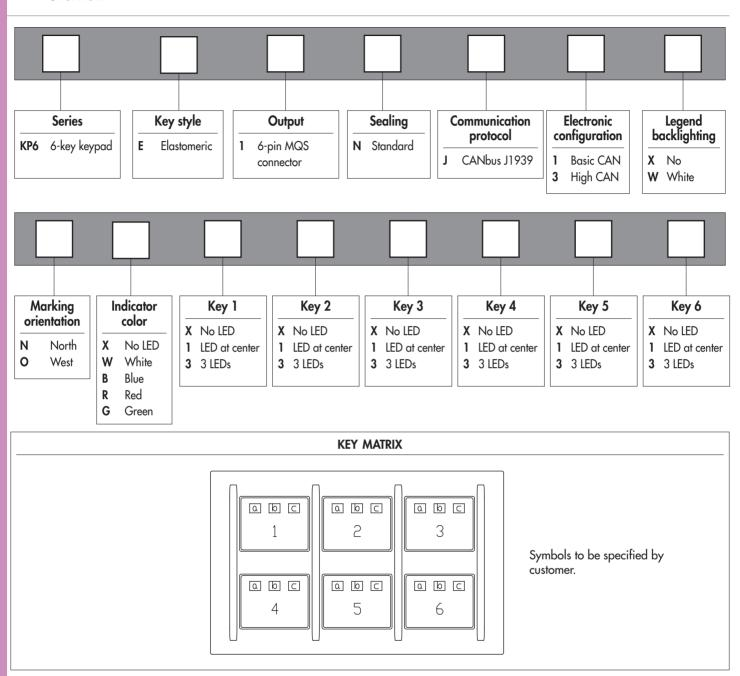
**Dimensions:** First dimensions are in mm while inches are shown as bracketed numbers.

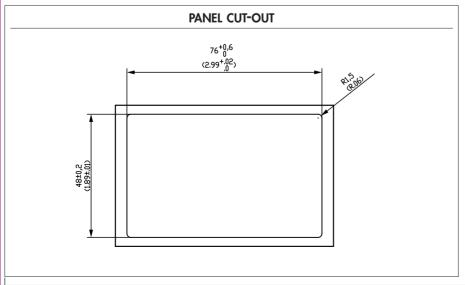
# **KP6** series



# CANbus keypad with 6 customizable keys

**Overview** 

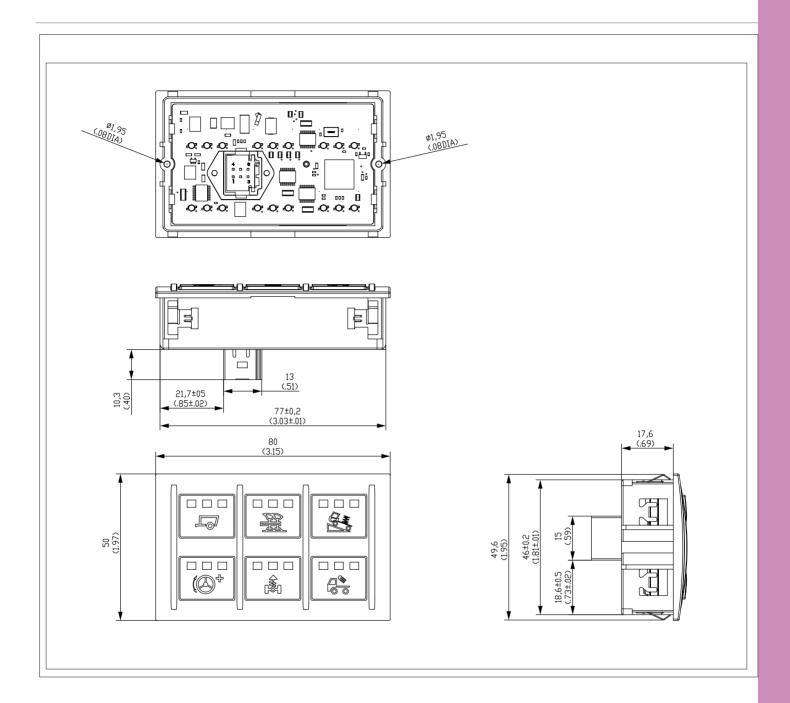






# **KP6** series

# CANbus keypad with 6 customizable keys



## **CONNECTIONS**

Pin	Function
1	High CAN
2	Low CAN
3	Ground
4	Ignition On/Switching power
5	Constant power / VBAT
6	Not connected

